

Is Now Part of



## **ON Semiconductor**®

To learn more about ON Semiconductor, please visit our website at <u>www.onsemi.com</u>

ON Semiconductor and the ON Semiconductor logo are trademarks of Semiconductor Components Industries, LLC dba ON Semiconductor or its subsidiaries in the United States and/or other countries. ON Semiconductor owns the rights to a number of patents, trademarks, copyrights, trade secrets, and other intellectual property. A listing of ON Semiconductor's product/patent coverage may be accessed at www.onsemi.com/site/pdf/Patent-Marking.pdf. ON Semiconductor reserves the right to make changes without further notice to any products herein. ON Semiconductor makes no warranty, representation or guarantee regarding the suitability of its products for any particular purpose, nor does ON Semiconductor assume any liability arising out of the application or use of any product or circuit, and specifically disclaims any and all liability, including without limitation special, consequential or incidental damages. Buyer is responsible for its products and applications using ON Semiconductor dates sheds, regardless of any support or applications information provided by ON Semiconductor. "Typical" parameters which may be provided in ON Semiconductor dates sheds and/or specifications can and do vary in different applications and actual performance may vary over time. All operating parameters, including "Typicals" must be validated for each customer application by customer's technical experts. ON Semiconductor does not convey any license under its patent rights of others. ON Semiconductor products are not designed, intended, or authorized for use on similar classification in a foreign jurisdiction or any devices intended for implantation in the human body. Should Buyer purchase or use ON Semiconductor and its officers, employees, subsidiaries, affliates, and distributors harmless against all claims, costs, damages, and expenses, and reasonable attorney fees arising out or i, directly or indirectly, any lange of the applicatio customer's to unauthorized use, even if such claim alleges that ON Semiconductor was negligent regarding the



# N-Channel Power Trench<sup>®</sup> MOSFET 30 V, 16.9 A, 5.7 m $\Omega$

### Features

- Max  $r_{DS(on)} = 5.7 \text{ m}\Omega$  at  $V_{GS} = 10 \text{ V}$ ,  $I_D = 16.9 \text{ A}$
- Max  $r_{DS(on)}$  = 7.0 m $\Omega$  at V<sub>GS</sub> = 4.5 V, I<sub>D</sub> = 15.0 A
- High performance technology for extremely low r<sub>DS(on)</sub>
- Termination is Lead-free and RoHS Compliant

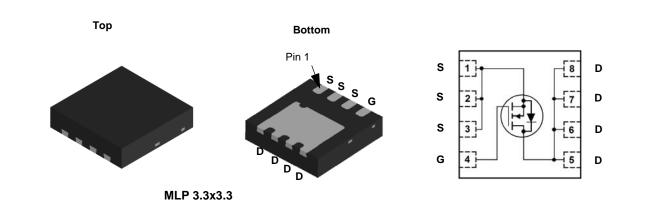


## **General Description**

This N-Channel MOSFET is produced using Fairchild Semiconductor's advanced Power Trench<sup>®</sup> process that has been especially tailored to minimize the on-state resistance. This device is well suited for Power Management and load switching applications common in Notebook Computers and Portable Battery Packs.

### Application

- DC DC Buck Converters
- Notebook battery power management
- Load switch in Notebook



## MOSFET Maximum Ratings T<sub>A</sub> = 25 °C unless otherwise noted

Symbol	Parameter			Ratings	Units	
V <sub>DS</sub>	Drain to Source Voltage			30	V	
V <sub>GS</sub>	Gate to Source Voltage			±20	V	
I <sub>D</sub>	Drain Current -Continuous	T <sub>C</sub> = 25 °C		20		
	-Continuous	T <sub>A</sub> = 25 °C	(Note 1a)	16.9	Α	
	-Pulsed			50		
E <sub>AS</sub>	Single Pulse Avalanche Energy		(Note 3)	144	mJ	
P <sub>D</sub>	Power Dissipation	T <sub>C</sub> = 25 °C		33	w	
	Power Dissipation	T <sub>A</sub> = 25 °C	(Note 1a)	2.3	vv	
T <sub>J</sub> , T <sub>STG</sub>	Operating and Storage Junction Temperature Range			-55 to +150	°C	

$R_{ ext{ heta}JC}$	Thermal Resistance, Junction to Case	3.7	°C/W
$R_{ ext{ heta}JA}$	Thermal Resistance, Junction to Ambient (Note 1a)	53	C/W

## Package Marking and Ordering Information

Device Marking	Device	Package	Reel Size	Tape Width	Quantity
FDMC7672	FDMC7672	MLP 3.3x3.3	13 "	12 mm	3000 units

June 2014

Symbol	Parameter	Test Conditions	Min	Тур	Max	Units
Off Chara	cteristics					
BV <sub>DSS</sub>	Drain to Source Breakdown Voltage	I <sub>D</sub> = 250 μA, V <sub>GS</sub> = 0 V	30			V
$\Delta BV_{DSS}$ $\Delta T_{.1}$	Breakdown Voltage Temperature Coefficient	$I_D = 250 \ \mu\text{A}, \ \text{referenced to } 25 \ ^\circ\text{C}$		13		mV/°C
I <sub>DSS</sub>	Zero Gate Voltage Drain Current	$V_{DS} = 24 \text{ V}, V_{GS} = 0 \text{ V}$ T <sub>1</sub> = 125 °C			1 250	μΑ
I <sub>GSS</sub>	Gate to Source Leakage Current	$T_{J} = 125 \text{ °C}$ $V_{GS} = 20 \text{ V}, \text{ V}_{DS} = 0 \text{ V}$			100	nA
	cteristics					
	Gate to Source Threshold Voltage	V <sub>GS</sub> = V <sub>DS</sub> , I <sub>D</sub> = 250 μA	1.2	1.9	3.0	V
V <sub>GS(th)</sub>	Gate to Source Threshold Voltage		1.2	1.5	5.0	v
$\frac{\Delta V_{GS(th)}}{\Delta T_J}$	Temperature Coefficient	$I_D = 250 \ \mu$ A, referenced to 25 °C		-6		mV/°C
		$V_{GS} = 10 \text{ V}, \text{ I}_{D} = 16.9 \text{ A}$		4.3	5.7	_
r <sub>DS(on)</sub>	Static Drain to Source On Resistance	$V_{GS} = 4.5 \text{ V}, I_D = 15.0 \text{ A}$		5.4	7.0	mΩ
( )		V <sub>GS</sub> = 10 V, I <sub>D</sub> = 16.9 A T <sub>J</sub> = 125 °C		5.5	6.9	
9 <sub>FS</sub>	Forward Transconductance	$V_{DD} = 5 V, I_{D} = 16.9 A$		82		S
-	Characteristics					
C <sub>iss</sub>	Input Capacitance			2925	3890	pF
C <sub>oss</sub>	Output Capacitance	V <sub>DS</sub> = 15 V, V <sub>GS</sub> = 0 V, f = 1 MHz		1050	1400	pF
C <sub>rss</sub>	Reverse Transfer Capacitance			80	120	pF
Rg	Gate Resistance			0.9	2.7	Ω
Switching	g Characteristics					
t <sub>d(on)</sub>	Turn-On Delay Time			13	24	ns
t <sub>r</sub>	Rise Time	V <sub>DD</sub> = 15 V, I <sub>D</sub> = 16.9 A,		6	12	ns
t <sub>d(off)</sub>	Turn-Off Delay Time	$V_{GS} = 10 \text{ V}, \text{ R}_{GEN} = 6 \Omega$		31	49	ns
t <sub>f</sub>	Fall Time			5	10	ns
0	Total Gate Charge	$V_{GS} = 0 V$ to 10 V		40	57	nC
Q <sub>g(TOT)</sub>	Total Gate Charge	$V_{GS}$ = 0 V to 4.5 V $V_{DD}$ = 15 V		18	24	nC
Q <sub>gs</sub>	Total Gate Charge	I <sub>D</sub> = 16.9 A		9		nC
Q <sub>gd</sub>	Gate to Drain "Miller" Charge			4		nC
Drain-So	urce Diode Characteristics					
\/	Source to Drain Diode Forward Voltage	V <sub>GS</sub> = 0 V, I <sub>S</sub> = 16.9 A (Note 2)		0.83	1.2	V
V <sub>SD</sub>		$V_{GS} = 0 V, I_S = 1.9 A$ (Note 2)		0.72	1.2	
t <sub>rr</sub>	Reverse Recovery Time			39	62	ns
Q <sub>rr</sub>	Reverse Recovery Charge	$F = 10.9 \text{ A}, \text{ u/ul} = 100 \text{ A/}\mu\text{S}$		18	32	nC
Q <sub>rr</sub> NOTES:	Reverse Recovery Charge	I <sub>F</sub> = 16.9 A, di/dt = 100 A/µs ad on a 1.5 x 1.5 in. board of FR-4 material. $R_{\theta JC}$ is	guaranteed	18	32	nC



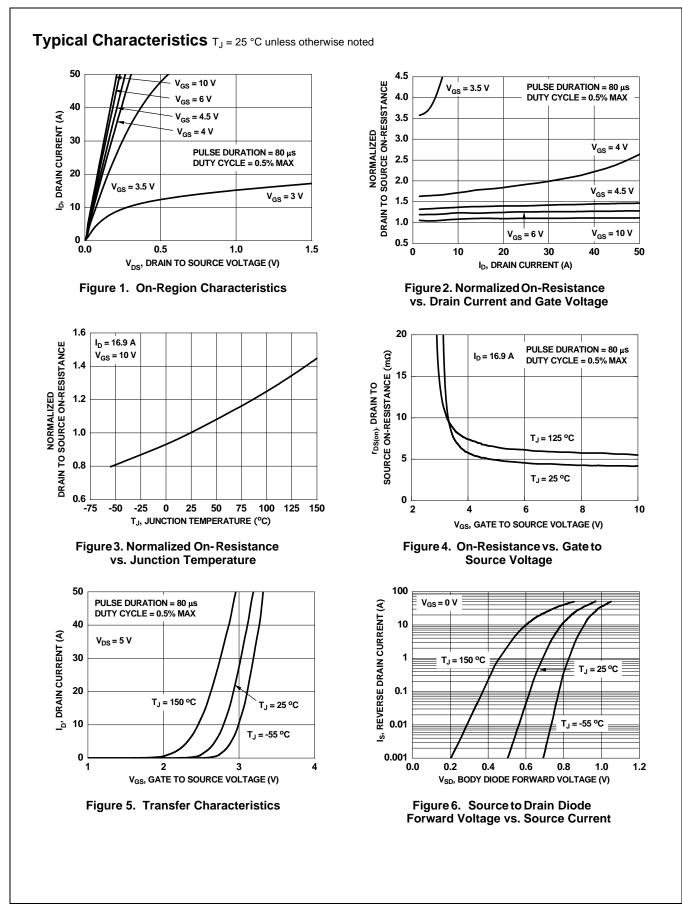
## 00000

¢ ٢

2: Pulse Test: Pulse Width < 300  $\mu$ s, Duty cycle < 2.0 %. 3. E<sub>AS</sub> of 144 mJ is based on starting T<sub>J</sub> = 25 °C, L = 1 mH, I<sub>AS</sub> = 17 A, V<sub>DD</sub> = 27 V, V<sub>GS</sub> = 10 V.

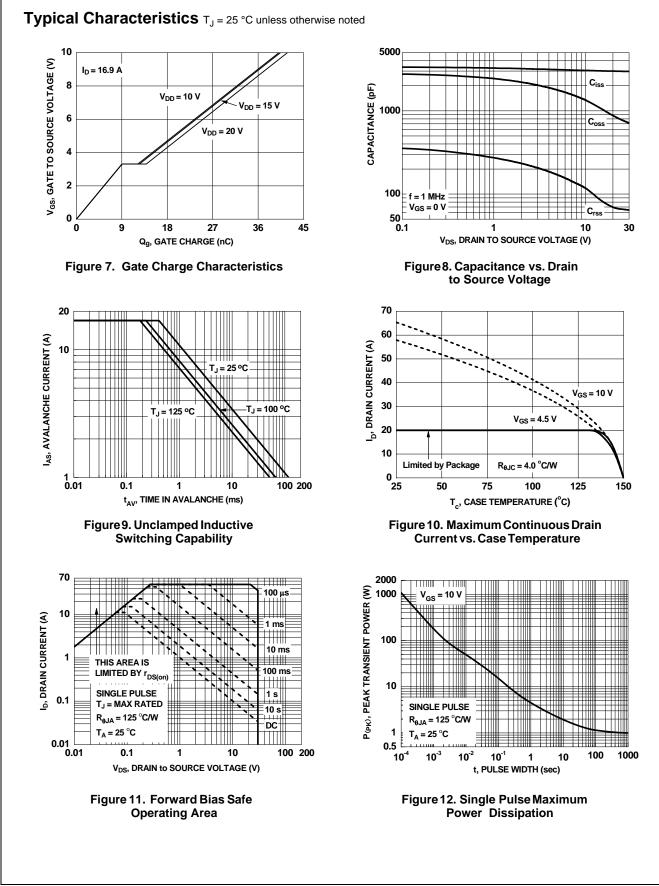
80 000

www.fairchildsemi.com

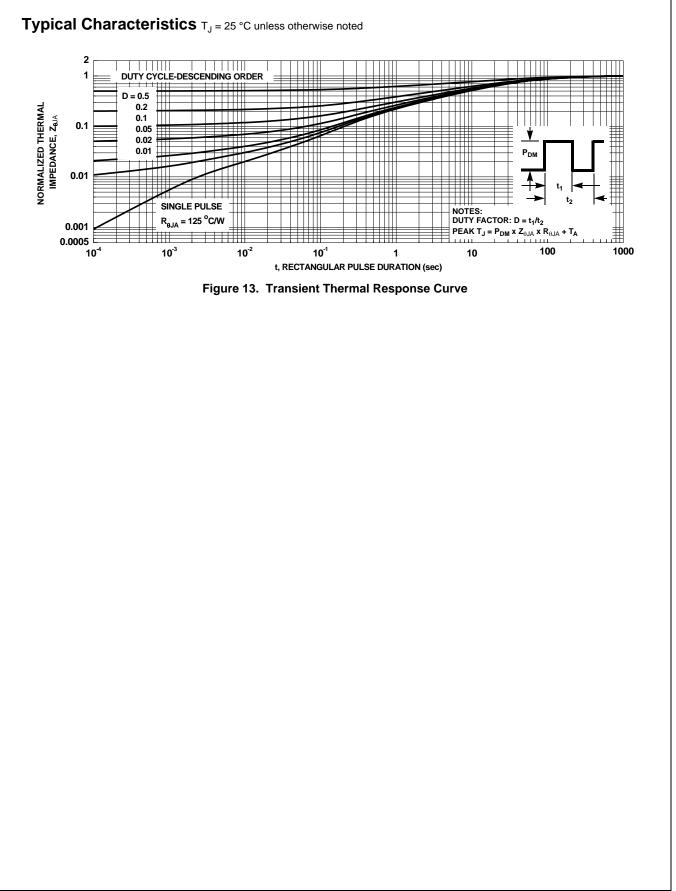


©2010 Fairchild Semiconductor Corporation FDMC7672 Rev.C5

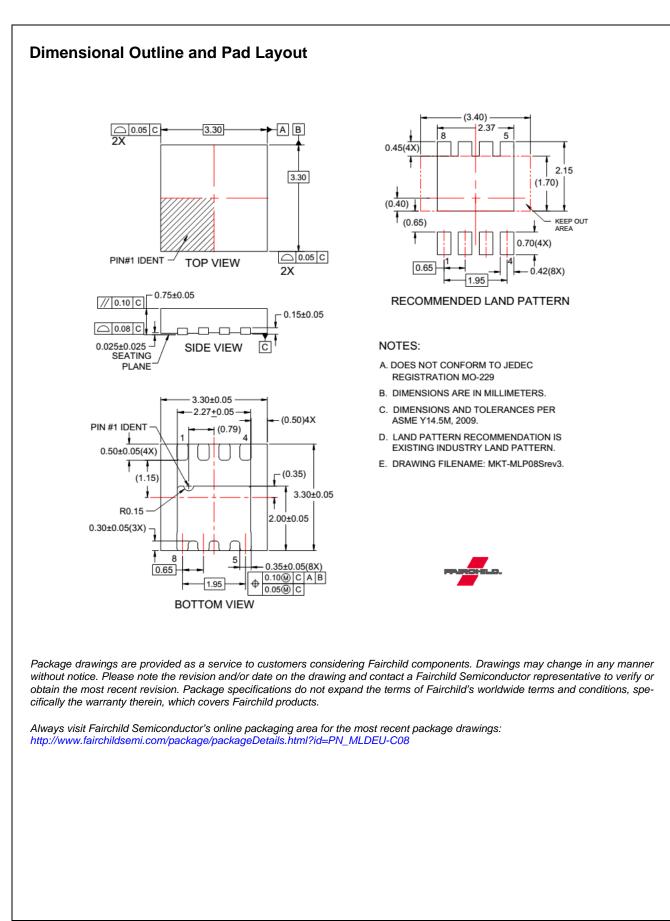




#### ©2010 Fairchild Semiconductor Corporation FDMC7672 Rev.C5



FDMC7672 N-Channel Power Trench<sup>®</sup> MOSFET





#### TRADEMARKS

The following includes registered and unregistered trademarks and service marks, owned by Fairchild Semiconductor and/or its global subsidiaries, and is not intended to be an exhaustive list of all such trademarks.

AccuPower™ AX-CAP <sup>®</sup> *
BitSiC™
Build it Now™
CorePLUS™
CorePOWER™
CROSSVOLT™
CTL™
Current Transfer Logic™
DEUXPEED®
Dual Cool™
EcoSPARK <sup>®</sup>
EfficentMax™
ESBC™

F®

Fairchild<sup>®</sup> Fairchild Semiconductor<sup>®</sup> FACT Quiet Series<sup>TM</sup> FACT<sup>®</sup> FAST<sup>®</sup> FastvCore<sup>TM</sup> FETBench<sup>TM</sup> FEPS<sup>TM</sup> FRFET® Global Power Resource<sup>SM</sup> GreenBridge™ Green FPS™ Green FPS™ e-Series™ Gmax™ GTO™ IntelliMAX™ ISOPLANAR™ Marking Small Speakers Sound Louder and Better™ MegaBuck™ MICROCOUPLER™ MicroFET™ MicroPak™ MicroPak2™ MillerDrive™ MotionMax™ mWSaver® OptoHiT™ **OPTOLOGIC® OPTOPLANAR®** 

F-PFS™

( )® PowerTrench<sup>®</sup> PowerXS™ Programmable Active Droop™ QFET<sup>®</sup> QS™ Quiet Series™ RapidConfigure™ Saving our world, 1mW/W/kW at a time™ SignalWise™ SmartMax™ SMART START™ Solutions for Your Success™ SPM® STEALTH™ SuperFET<sup>®</sup> SuperSOT™-3 SuperSOT™-6 SuperSOT™-8 SupreMOS<sup>®</sup> SyncFET™ Sync-Lock™

EGENERAL TinyBoost<sup>®</sup> TinyBuck<sup>®</sup> TinyCalc<sup>™</sup> TinyLogic<sup>®</sup> TINYOPTOT<sup>™</sup> TinyPower<sup>™</sup> TinyPWMT<sup>™</sup> TinyWire<sup>™</sup> TranSiC<sup>™</sup> TriFault Detect<sup>™</sup> TRUECURRENT<sup>®</sup>\*



Ultra FRFET™ UniFET™ VCX™ VisualMax™ VoltagePlus™ XS™ 仙童™

\*Trademarks of System General Corporation, used under license by Fairchild Semiconductor.

#### DISCLAIMER

FAIRCHILD SEMICONDUCTOR RESERVES THE RIGHT TO MAKE CHANGES WITHOUT FURTHER NOTICE TO ANY PRODUCTS HEREIN TO IMPROVE RELIABILITY, FUNCTION, OR DESIGN. FAIRCHILD DOES NOT ASSUME ANY LIABILITY ARISING OUT OF THE APPLICATION OR USE OF ANY PRODUCT OR CIRCUIT DESCRIBED HEREIN; NEITHER DOES IT CONVEY ANY LICENSE UNDER ITS PATENT RIGHTS, NOR THE RIGHTS OF OTHERS. THESE SPECIFICATIONS DO NOT EXPAND THE TERMS OF FAIRCHILD'S WORLDWIDE TERMS AND CONDITIONS, SPECIFICALLY THE WARRANTY THEREIN, WHICH COVERS THESE PRODUCTS.

#### LIFE SUPPORT POLICY

FAIRCHILD'S PRODUCTS ARE NOT AUTHORIZED FOR USE AS CRITICAL COMPONENTS IN LIFE SUPPORT DEVICES OR SYSTEMS WITHOUT THE EXPRESS WRITTEN APPROVAL OF FAIRCHILD SEMICONDUCTOR CORPORATION.

As used here in:

- Life support devices or systems are devices or systems which, (a) are intended for surgical implant into the body or (b) support or sustain life, and (c) whose failure to perform when properly used in accordance with instructions for use provided in the labeling, can be reasonably expected to result in a significant injury of the user.
- 2. A critical component in any component of a life support, device, or system whose failure to perform can be reasonably expected to cause the failure of the life support device or system, or to affect its safety or effectiveness.

#### ANTI-COUNTERFEITING POLICY

Fairchild Semiconductor Corporation's Anti-Counterfeiting Policy. Fairchild's Anti-Counterfeiting Policy is also stated on our external website, www.Fairchildsemi.com, under Sales Support.

Counterfeiting of semiconductor parts is a growing problem in the industry. All manufactures of semiconductor products are experiencing counterfeiting of their parts. Customers who inadvertently purchase counterfeit parts experience many problems such as loss of brand reputation, substandard performance, failed application, and increased cost of production and manufacturing delays. Fairchild is taking strong measures to protect ourselves and our customers from the proliferation of counterfeit parts. Fairchild strongly encourages customers to purchase Fairchild parts either directly from Fairchild or from Authorized Fairchild Distributors who are listed by country on our web page cited above. Products customers buy either from Fairchild directly or from Authorized Fairchild Distributors are genuine parts, have full traceability, meet Fairchild's quality standards for handing and storage and provide access to Fairchild's full range of up-to-date technical and product information. Fairchild and our Authorized posterious will stand behind all warranties and will appropriately address and warranty issues that may arise. Fairchild will not provide any warranty coverage or other assistance for parts buyent from Unauthorized Sources. Fairchild is committed to combat this global problem and encourage our customers to do their part in stopping this practice by buying direct or from authorized distributors.

#### PRODUCT STATUS DEFINITIONS Definition of Terms

Product Status	Definition
Formative / In Design	Datasheet contains the design specifications for product development. Specifications may change in any manner without notice.
First Production	Datasheet contains preliminary data; supplementary data will be published at a later date. Fairchild Semiconductor reserves the right to make changes at any time without notice to improve design.
Full Production	Datasheet contains final specifications. Fairchild Semiconductor reserves the right to make changes at any time without notice to improve the design.
Not In Production	Datasheet contains specifications on a product that is discontinued by Fairchild Semiconductor. The datasheet is for reference information only.
	Formative / In Design First Production Full Production

ON Semiconductor and are trademarks of Semiconductor Components Industries, LLC dba ON Semiconductor or its subsidiaries in the United States and/or other countries. ON Semiconductor owns the rights to a number of patents, trademarks, copyrights, trade secrets, and other intellectual property. A listing of ON Semiconductor's product/patent coverage may be accessed at <u>www.onsemi.com/site/pdf/Patent-Marking.pdf</u>. ON Semiconductor reserves the right to make changes without further notice to any products herein. ON Semiconductor makes no warranty, representation or guarantee regarding the suitability of its products for any particular purpose, nor does ON Semiconductor assume any liability arising out of the application or use of any product or circuit, and specifically disclaims any and all liability, including without limitation special, consequential or incidental damages. Buyer is responsible for its products and applications using ON Semiconductor products, including compliance with all laws, regulations and safety requirements or standards, regardless of any support or applications information provided by ON Semiconductor. "Typical" parameters which may be provided in ON Semiconductor data sheets and/or specifications can and do vary in different applications and actual performance may vary over time. All operating parameters, including "Typicals" must be validated for each customer application by customer's technical experts. ON Semiconductor does not convey any license under its patent rights of others. ON Semiconductor products are not designed, intended, or authorized for use as a critical component in life support systems or any FDA Class 3 medical devices or medical devices with a same or similar classification in a foreign jurisdiction or any devices intended for implantation in the human body. Should Buyer purchase or use ON Semiconductor has against all claims, costs, damages, and expenses, and reasonable attorney fees arising out of, directly or indirectly, any claim of personal injury or death ass

#### PUBLICATION ORDERING INFORMATION

#### LITERATURE FULFILLMENT:

Literature Distribution Center for ON Semiconductor 19521 E. 32nd Pkwy, Aurora, Colorado 80011 USA Phone: 303-675-2175 or 800-344-3860 Toll Free USA/Canada Fax: 303-675-2176 or 800-344-3867 Toll Free USA/Canada Email: orderlit@onsemi.com N. American Technical Support: 800–282–9855 Toll Free USA/Canada Europe, Middle East and Africa Technical Support: Phone: 421 33 790 2910

Japan Customer Focus Center Phone: 81-3-5817-1050 ON Semiconductor Website: www.onsemi.com

Order Literature: http://www.onsemi.com/orderlit

For additional information, please contact your local Sales Representative

© Semiconductor Components Industries, LLC